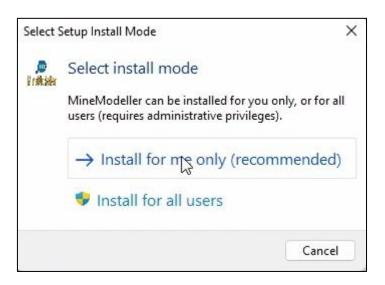


MineModeller 5.1

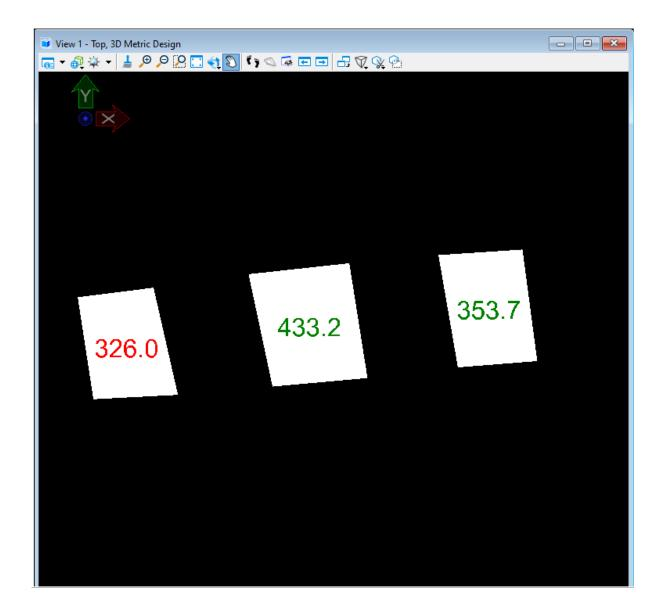
Release Notes

MineModeller has undergone an upgrade with many new useful features added, these include:

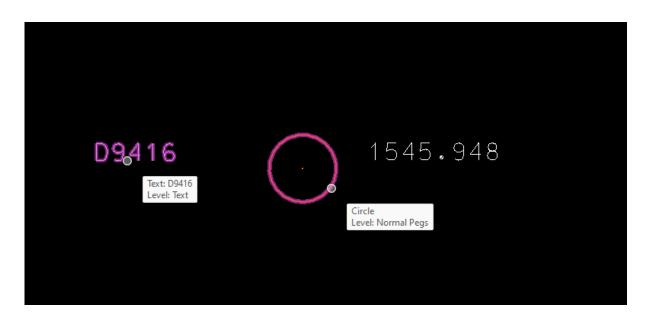
1. You can now choose to install for the current user only, which does not require admin rights (recommended), making installs much easier, or you can choose to install for all users which will require admin rights. Further, you will hereafter no longer have to uninstall older versions before installing updated versions, you can just run the install:



2. New Annotate Items tool that allows you to get the Area, Length or Volume values plotted on selected elements as well as having the element or annotation coloured according to the value:



3. You can plot pegs and import points on different levels so that the labels can be plotted onto their own levels and the actual geometries on their own level:



4. Comments are now forced on saving Double Setup, Double Button and Single Setup peg calculations:

Peg	gs Jobs Offsetting Codes										
Dra	Drag a column header here to group by that column \red{alpha}										
	Description	Job Date Surveyor Appr		Approved By	Group	JobID	Comments				
Ŧ	R B C	=	RBC	RBC	RBC	=	RBC	٦.			
	Manual peg creation	2022/09/16	MarkDiamond	MarkDiamond	Pegs	4					
	🗄 New Peg Double Button	2019/06/21	MarkDiamond		Pegs	6	A				
0	🗄 New Peg Double Button	2019/06/21	MarkDiamond		Pegs	1003		-			
*						Monday, 26 Septe This is comment	ok Cancel				

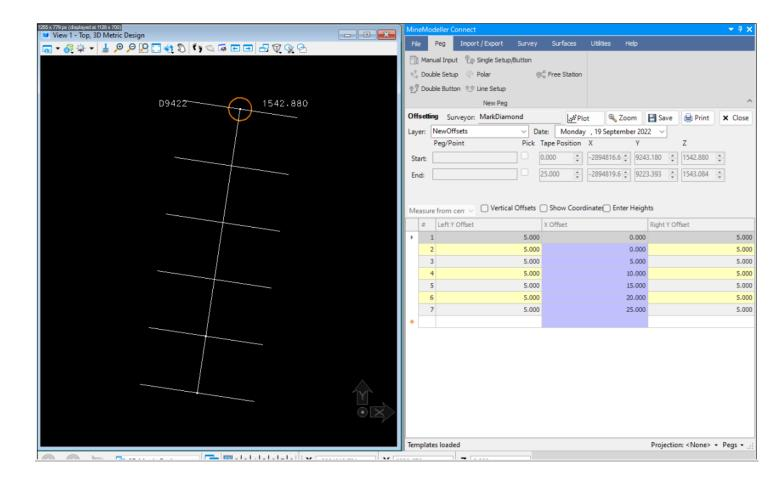
- 5. Only admins can plot unapproved pegs.
- 6. Only admins can edit peg calcs if allowed.
- 7. In Pillar creation, can choose to have drawn as poly or linestring:

MineModeller Connect										
File Peg Import	/Export	Survey	Surf	aces	Utilities	Help				
♀ Plot Coordinate grid ○ Offline Mining	💭 Make	e Pillars using) grid	Make Line Annotate Items						
Plot										

- 8. Can paste offsets straight into Offsetting dialogue.
- 9. Offsetting jobs now saved in the Offsetting tab and can be viewed:

MineModeller Connect 🗾 🗸 🗸													
File	e Peg	Import / Export	Survey Su	irfaces	Utilities	; Help							
Ē	Image: Manual Input [®] [®] [®] [®] [®] [®] [®] [®] [®] [®]												
\$	🖏 Double Setup 🕜 Polar 🛛 💖 Free Station												
28	© 9 Double Button												
-	New Peg												
Peg	is Jobs Of	fsetting Codes											
Dra	Drag a column header here to group by that column												
	Description Job Date Surveyor Approved By Group JobID Comments												
т	R B C	=	R B C	RBC		RBC	=	RBC					
	÷	2022/09/17	MarkDiamond			Pegs	1						
	± 2022/09/18 ± 2022/09/18		MarkDiamond			Pegs	2						
			MarkDiamond			Pegs	3						
	+	2022/09/18	MarkDiamond			Pegs	4						
	+	2022/09/18	MarkDiamond			Pegs	5						
	Đ	2022/09/18	MarkDiamond			Pegs	6						
*													

Peg	js Jobs	Offset	tting	Codes							
Dra	Drag a column header here to group by that column										
	Descript	ion	Job I	Date	Surveyor	Approved By	Group	JobID	Comments		
т	R B C		=		RBC	RBC	RBC	=	RBC		
	± 2		2022	2/09/17	MarkDiamond		Pegs	1			
	÷ 20		2022/09/18		MarkDiamond		Pegs	2			
	+		2022	2/09/18	MarkDiamond		Pegs	3			
	+		2022	2/09/18	MarkDiamond		Pegs	4			
	··· 2022/09/		2/09/18	MarkDiamond		Pegs	5				
►	÷			port	MarkDiamond		Pegs	6			
*											
			Vi	iew							
		_									



Support



T: +27871354351 <u>support@primethought.biz</u> - <u>primethought.biz</u> Kyalami Estate, Midrand, Johannesburg, 1684, South Africa

